

THE ECONOMIC SOLUTION FOR MANAGING WHEELED **BINS**

Lightweight, modular and robust

- Made in France
- Prefabricated shelter
- Concrete structure
- Noncombustible (M0)
- Low maintenance cost



CONFIGURATIONS AND CLADDING



Centu'Park Specific finishing



Centu'Park concrete Painted textured finish (gray)



Centu'Park concrete Painted textured finish (sand)

Main materials: Concrete, Steel.

Recommended locations: Residential areas. Covered markets. Shopping centers. Business park - Industrial park Designation: Outdoor

Capacity: Wheeled bins 92.4 to 290.5 gal. (350 to 1,100 L) Weight: from 5,512 to 11,025 lbs. (2.5 to 5 metric tons)





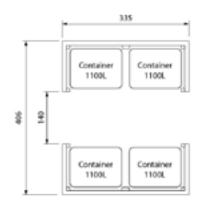




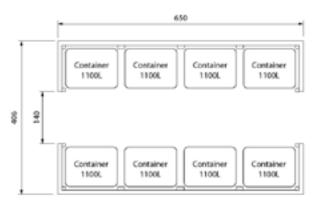




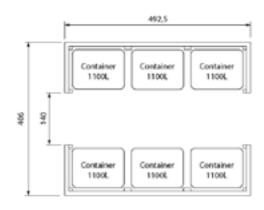
X CONFIGURATIONS / DIMENSIONS



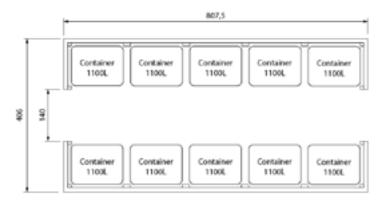
Centu'Park 11/4



Centu'Park 11/8



Centu'Park 11/6



Centu'Park 11/10

OPERATION

- For 92 290 gal. (350 L to 1,100 L) wheeled bins
- Curved roof mounted on a structural metal framework
- 2 openings possible
- Permanent anti-graffiti treatment

S FINANCING

Purchase

- on a signed quote or call for bids



+ OPTIONS

- One single entrance
- Flat roof
- Upper infill panels + access door

PROTECSAN



